# Institutional Mobilization: Update

Kimberly Silk, Special Projects Officer, CRKN October 19, 2016



Canadian Research Knowledge Network Réseau canadien de documentation pour la recherche

#### **Background: Why form the Institutional Mobilization Task Group?**

Responding to a member resolution from AGM 2014 intended to reinforce CRKN's negotiating position by galvanizing support from member campuses. Resolution:

 that CRKN members have a long term goal of receiving proposals that meet the following criteria:

o proposals are reflective of inflationary costs in Canada for the duration of the contract to ensure collection sustainability;

o proposals provide options for individual subscriptions in parallel with subscription packages so that members can shape their periodical collection based on their actual needs

o proposals are free from confidentiality or non-disclosure clauses out of a concern for transparency towards tax-payers and for stimulating information exchanges among the consortia.

#### **Approach: Forming the Institutional Mobilization Task Group**

#### Goal

To encourage a united front within the academic community to facilitate a strong and coordinated negotiating stance on the part of Canadian library consortia, to influence the publishing landscape, and to create a more sustainable model of access to research content for Canadian researchers.

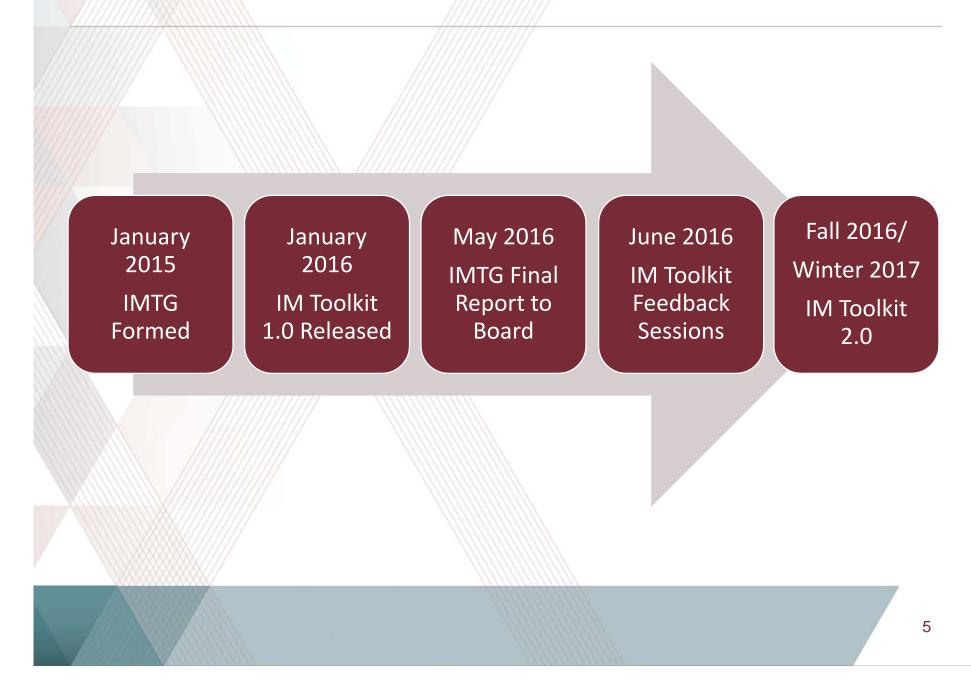
#### Mandate

- 1. Develop background materials on the current licensing environment and economic challenges, for members to utilize in engagement with their internal stakeholders on these issues
- 2. Develop a communications campaign to raise awareness and support on a national level within and beyond the university.

#### **Members of the Institutional Mobilization Task Group**

- Annie Bélanger, Associate University Librarian, University of Waterloo
- Jean Blackburn, Collections Librarian, Vancouver Island University
- Dr. Constance Crompton, Assistant Professor, Digital Humanities and English, Faculty of Creative and Critical Studies, UBC Okanagan
- Richard Dumont, University Librarian, Université de Montréal
- Dr. Karen Grant, Provost and Vice-President, Academic & Research, Mount Allison University (Chair)
- Dr. Joy Johnson, Vice-President, Research, Simon Fraser University
- Dr. Jennifer Love, Associate Professor, Department of Chemistry, Faculty of Science, University of British Columbia
- Jennifer Sowa, Manager, Communications and Marketing, Libraries and Cultural Resources, University of Calgary

#### Institutional Mobilization Task Group: Timeline



## **IM Toolkit Components**

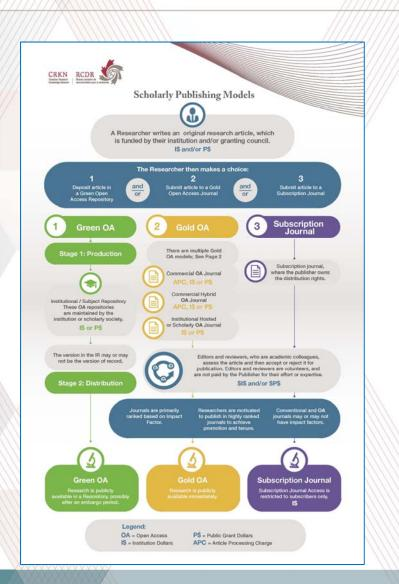
- 1. Introduction: The Scholarly Publishing Challenge (PDF) (Infographic)
- 2. Evolution of Journal Pricing (PDF) (Infographic)
- 3. Canadian Economic Environment (PDF)
- 4. Innovation in Scholarly Communication (PDF)
- 5. Sustainability Challenges (PDF)
- 6. Understanding Scholarly Metrics (PDF)
- 7. Scholarly Publishing Models (PDF) (Infographic)
- 8. Glossary of Terms (PDF)
- 9. Selected Bibliography (PDF)
- 10. New/Added May 16th: Bold Moves: Sustainability Issues in Scholarly Communication (PPT)

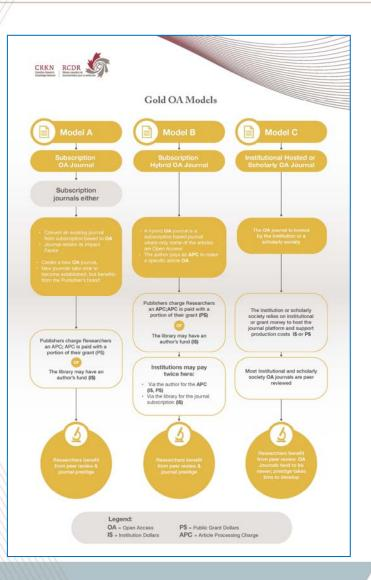
### IM Toolkit: Examples (1 of 2)



7

### IM Toolkit: Examples (2 of 2)





## IM Toolkit Usage: Downloads

GTME English Site +				📣 💷 E 🌘
HOME REPORTING CUSTOMIZATION ADMIN	N CONTRACTOR OF CONTRACTOR OFICIAL OFICALO OFICIAL OFICIAL OFICIALO OFICIAL OFICIALO OFICIAL O			
Audience Overview				Jan 23, 2016 - Sep 27, 2016 -
Email Export + Add to Duanboard Shortout				۹
All Users 100.00% Sessions	Add Segment			
Overview				
Gessins + vs. Geletametro				Houty Day Week Month
<ul> <li>Sessions</li> </ul>				
4,000				
1000				
7				
February 2016 March 2016	April 2016	May 2016 June 2016	July 2016	August 2016 Depte
Sessions Users Pag	prviews Pages / Session	Avg. Session Duration Bounce Rate		New Visitor Returning Visitor
21,019 10,945 52	2,280 2.49	00:01:59 51.91%		
% New Sessions				43.9% SE.1%
50.13%				
Demographics	Language			Sessions 14 Sessions
Language	<ol> <li>t. enus</li> </ol>			12.059 00.23%
Country	2. m			2,438 📕 11,59%
City	3. en ca			1,304 0.49%
System	4. engli			1,140 5,40%
Browser	5. m			999 4.75%
Operating System	ô. runu			726 3.45%
Service Provider	7. from			503 2.39%
Mobile	8. e			225 1.07%
Operating System	9. pt-br			103 0.07%
Service Provider	10. en			138 0.65%
Screen Resolution				view full report

IOME REPORTING	CUSTOMIZATION	ADMIN						
dience Overview							Jan 23, 20	16 - Sep 27, 2
all Export = Add to Death	board Shortcut							
All Users 100.00% Sessions		() + A	dd Segment					
rerview								
essions + vs. Deledia me	dra.						19	uty Day Week
Sessions								
00								
-								
February 2016	Martin 2018	Anti 2016	May 201	1 30	14 2018			
February 2016	Maron 2018	April 2016	May 201	30	ne 2018	309/2018	August 2018	
						July 2018	August 2016	
sions	Users	Pageviews	Pages / Session	Avg. Session Duration	Bounce Rate	July 2018		
isions						349 2018		
isions	Users	Pageviews	Pages / Session	Avg. Session Duration	Bounce Rate	209 2016	New Vistor E Retur	
sions 839 iew Sessions	Users	Pageviews	Pages / Session	Avg. Session Duration	Bounce Rate	July 2016		ning Visitor
sions 839 iew Sessions	Users	Pageviews	Pages / Session	Avg. Session Duration	Bounce Rate	.09/2016	New Vistor E Retur	
sions 839 iew Sessions	Users	Pageviews	Pages / Session	Avg. Session Duration	Bounce Rate	.09/2016	New Vistor E Retur	ning Visitor
sions 839 iew Sessions	Users	Pageviews	Pages / Session	Avg. Session Duration	Bounce Rate	209 2016	New Vistor E Retur	ning Visitor
ions 839 inv Sessions 5.41%	Users	Pageriews 4,955	Pages / Session	Avg. Session Duration	Bounce Rate	349 2016	New Visitor - Return	ning Visitor
sions 839 5.41% rographics	Users	Pageriews 4,955	Pages / Session 2.69	Avg. Session Duration	Bounce Rate	349 2016	New Visitor - Return	ning Vistor
aliana 839 iew Sessions 5.41% ographics sage	Users	Pageriess 4,955	Paper / Session 2.69	Avg. Session Duration	Bounce Rate	3/9/2018	Nex Votr Renn	ning Vistor
sions 8339 iew Sessions 5,41% ographics sage	Users	Papriess 4,955	Pages / Session 2.69	Avg. Session Duration	Bounce Rate		New Viptor Renar	N Sessions 40.00%
sors 839 ier Sessons 5,41% ographics soge	Users	Pagniess 4,955	Paper / Sesson 2.69	Avg. Session Duration	Bounce Rate	. Ang 2014	New Vistor Restriction	14 Sessions 14 Sessions 14 S0%
sions 8339 iere Sessions 5,41% sage sage try aes	Users	Paperces 4,955	Pages / Session 2.59	Avg. Session Duration	Bounce Rate		Heav Vistor Prend Gene Bensions 040 300 300 300 300 300 300 300 300 300	14 00%
sors 839 ee Sessors 5.41% ographics sage toy	Users	4,955	Pages / Session 2.69 mgraper sta 6	Avg. Session Duration	Bounce Rate		<ul> <li>Res Vistor</li> <li>Residence</li> <li>Sections</li> <li>646</li> <li>368</li> <li>369</li> <li>369</li></ul>	Nig Vistor 5. 6 5. 6 5. 645 5. 176
stors 8339 ine Sessions 5,41% ingen try try try try try try try System	Users	4,955	Pages / Session 2.59	Avg. Session Duration	Bounce Rate	. Ay 2014	Files Visit # Res           60           500           60           500           60           500           60           500           60 <td>% Sessions           % Sessions           46.00%           21.64%           2.050%           3.15%</td>	% Sessions           % Sessions           46.00%           21.64%           2.050%           3.15%
Pescary2016 stors 8339 stor Destors 5,41% sographics sage ser ser ser ser ser ser ser ser ser se	Users	4,955	Page / Sesson 2.59 ngrap 4 4 5 6 6 6 6 6 6 6 6 6	Avg. Session Duration	Bounce Rate	. Alg 2014	Else Vistr Brief	Ny Visiter K. A 16 Sessions 48 00% 2 0 5% 2 0 5% 3 15% 3 15% 2 15%
stors 8839 erer Sassions 5.41% nographics page http: thy tass eser tass tass tass tass tass tass tass tas	Users	* 1,955	Pages / Session 2.59 macage ma	Avg. Session Duration	Bounce Rate	.02014	Files Vistr # Res or between betwee	% Sessions           % Sessions           46.00%           2.04%           0.20%           6.11%           2.20%           0.20%           0.20%           0.20%

IM Toolkit (English site)

- Over 21,000 sessions
- Over 4,300 downloads

#### IM Toolkit (French site)

- Over 1,700 sessions
- Over 900 downloads

### Final Report, May 2016: Recommendations (1 of 2)

## Educate

- Use the IM Toolkit to communicate issues & increase awareness of alternative publishing models
- Advocate for support from senior university administrators

## **Gather Evidence**

- Explore commissioning a Canadian Council of Academics (CCA) study
- Leverage evidence learned from Journal Usage Project

### Final Report: Recommendations (2 of 2)

# Collaborate

- With CARL, regional consortia & others to develop new approaches to scholarly communication systems
- Share successes and best practices in changing scholarly communications model
- Strengthen relationship between librarians and other constituencies on campus, promoting role of library in scholarly communications

## Prioritize

 Librarians, administrators and researchers must work together to identify which research content is most valuable on university campuses

### IM Toolkit Usage in the Field

- Several institutions have posted the IM Toolkit to their scholarly communications web pages
- Plans to use the toolkit during Open Access Week (Oct 24-30 2016)
- Toolkit used in presentations and workshops to faculty and students
- Several institutions have created their own, customized versions to target faculty by discipline
- Some CRKN directors have presented to their presidents, provosts, deans and senate committees

IM Toolkit Feedback (June 2016)

## Additional tools:

- Explaining how the "big deal" works
- Understanding author rights and copyright

Suggestions:

- Add CC license to all tools
- Convert tools with lots of text to infographics
- CRKN to expand IM Toolkit web page to include tools that institutions have customized for sharing
- Link to resources on LIM such as T&F survey, Journal Value Analytics and annual summary



## Coming Soon: IM Toolkit 2.0, plus versions customized by community for sharing

Journal Usage Project: Results in May 2017





Thank you for listening.

ksilk@crkn.ca